

# Internet Essentials Application Overview



# **Internet Essentials**

- Internet Essentials Service:
  - High-speed internet service for \$9.95 + tax / month (25/3Mbps)
  - No credit check, no contract
  - Access to 40 hours of Xfinity WiFi hotspots (Internet outside the home) every month
  - $\circ$  Free installation
- Optional Computer:
  - Customers have the option to purchase a refurbished computer for \$149.99 + tax at any point
  - Includes Microsoft Office (Word, PowerPoint, Excel etc.) Norton Antivirus, and a 90-day warrantee
  - For more information, visit <u>https://internetessentials.com/low-cost-computer</u>
- Digital Skills Training:
  - Option to participate in free online or in-person trainings through our network of local partners
  - More information available at <u>https://internetessentials.com/learning</u>

# **Internet Essentials Sign Up:**

You are eligible if you:

- Live in a Comcast serviceable area
- Have not subscribed to Comcast Internet in the last 90 days
- Do not have debt owed to Comcast that is under 1 year old
- Participate in one of the below assistance programs:
  - MEDICAID: card or most recent eligibility letter
  - Public housing assistance: public housing assistance documentation, such as your lease, housing assistance payment (HAP) contract, or eligibility documentation from HUD
  - National School Lunch Program/Head Start: copy of a letter indicating current participation in the National School Lunch Program or Head Start, with your child's name, the school name, and the address of where you are requesting service
  - **TANF**: eligibility letter for Temporary Assistance for Needy Families
  - SSI: eligibility letter for Supplemental Security Income
  - **LIHEAP**: letter confirming your eligibility for Low Income Home Energy Assistance Program
  - Tribal assistance programs: eligibility letter



- **FEDERAL PELL GRANT**: (Colorado and Illinois only) documentation from your community college's financial aid office
- WIC: eligibility letter for the Women, Infants, and Children program
- VA Pension: veterans pension eligibility determination letter from the Veterans Administration
   All documentation submitted needs to be within the current or previous year
- Start the application by visiting: <u>www.InternetEssentials.com</u> and clicking "Apply Now". If you run into technical problems, call **855-846-8376**

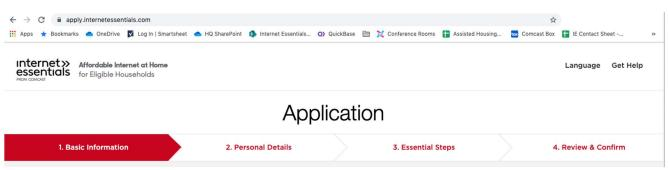


#### **Internet Essentials Application:**

The Internet Essentials Application is comprised of the following 4 steps.

Steps to apply:

- 1. Basic Information
- 2. Personal Details
- 3. Essential Steps
- 4. Review & Confirm





# **Step 1: Basic Information**

- Enter your first and last name, email address, phone number and address.
- When 'Next' is clicked, the system checks:
  - o Is your address in the Comcast footprint?
  - Have you already started an application with the phone number and/or address provided?
  - Are you an existing customer? If so, the "Just a little more information needed." screen will be displayed

Affordable Internet at Home essentials now concert					Language Get Help							
Application												
1. Basic Information	2. Personal Details		3. Essential Steps		4. Review & Confirm							
	Let's G	et Started!										
	Please enter your co											
please	If you have already click here to resume save											
Your Name * :	First Name											
	Last Name											
Email address :	Please provide your email add communicate important upda											
	Email											
	I do not have an email addre	ISS										
Phone number * :	Phone Number											
	O Mobile O Home Phone											
Home Address * :	Just start typing. We'll help y	ou find your addre	ess.									
	1234 Main Street, Apt 10, Ple	asantville, MA 0104	0									
	(	Next										



# **Step 2: Personal Details**

- Enters your date of birth, social security number and answer a few questions
  - The system limits all date of births to ensure applicant is at least 18 years old.
     For example, 2001 or before
- You have the option to enter your social security number. If you do not have one, select "I do not have a Social Security Number" and take a selfie with your government ID.
- You will be asked, "Do you have a child or children attending school, or being homeschooled, in your household?"
- Did you hear about Internet Essentials from a neighborhood organization?
- Do you have a promo code? No

1. Basic Information 2. Pe	Personal Details			3. Essential Ste		Isser	ential Steps 4. Review & Confin		
Pleas	e tell u	us a li	ittle n	nore	about	yc	ourself.		
Date of Birth *:	MM		DD	•	YYYY				
Social Security Number * :		-		-			Your Social Security Number will not be shared. <u>View our Privacy Policy</u> .		
Confirm Your Social Security Number * :									
		I do not have a Social Security Number					What if I don't have a Social Security Number?		
Do you have a shift or children attending school, or being honeeschooled, in your household?	O Yes (	0 No							
Did you hear allood Internet Essentials from a neighborhood organization? *	i Ves i i	i No					For example, a foodbank, church, library, senior or community center		
If you have a promo code, please enter it here:	Option	al							
	No credit	t check will	be perform	ed with yo	a informatio	n.			
Back			Save				Next		



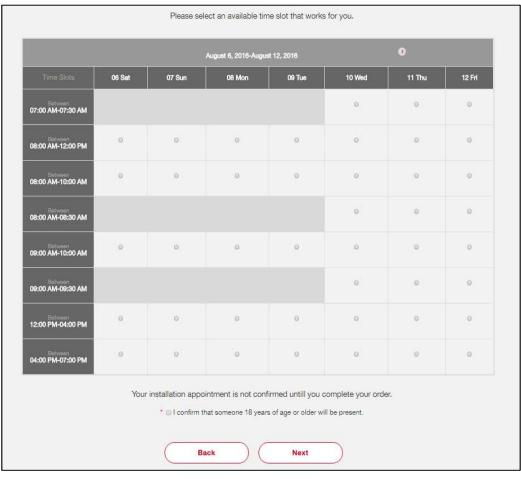
# Step 3: Essential Steps

Installation:

- Most will be sent a free and easy self-install kit by mail
  - If your address requires a professional installation you will be taken directly to the timeslot selection page for professional installation.

# Step 3: If you require professional installation

- The following page displays the next available time slots for a technician to set up your service.
- There is no minimum time set, the installation can be selected as early as next day as long as quota is available in the market.
- You must select check box
- You must confirm that someone over 18 years of age will be present at the time of installation





# Step 4: Review & Confirm

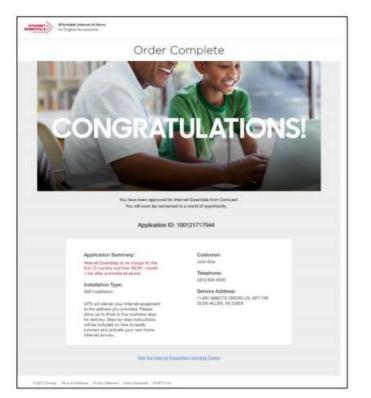
**Review & Confirm** 

- This page confirms your selections before submitting your application.
- You are required to agree to the Terms & Conditions before submitting your application.

Please review and confirm your order summary below.	
Monthly Service(s)	\$9.95
Your XFINITY Service(s)	
Internet Essentials - Download speeds up to 10 Mbps; Upload speeds up to 1 Mbps	\$9.95
Equipment	
INTERNET/VOICE EQUIPMENT	\$0.00
Taxes, Surcharges & Fees	\$
Taxes and Hors may apply 1	
One-Time Charges	\$0.00
Installation Fees	
Professional Installation	<b>50.00</b>
Next Bill <sup>2</sup>	\$9.95
Monthly Service(s)	\$9.95
One-Time Charges	90.00
<ul> <li>By checking this box and clicking on 'Confirm,' I am representing:</li> <li>Lam at least 18 years old</li> <li>Lagrae to pulchase the equipment and services described in the order information.</li> <li>Lagree to the <u>Customer Agreement for Residential Services</u> and the <u>Compast Custo</u> Notice</li> </ul>	
* I agree to Internet Essentials Terms & Conditions	
Back Confirm	
<sup>1</sup> Louisment, taxes, foce, and other charges are subject to change during your promotion or term a and Faes may apply.	grooment, laxes
	t partial-month

Congratulations

- If you are approved, the congratulations page is shown to indicate the successful completion of the application along with your application ID and other customer details.
- The page also shows your installation type

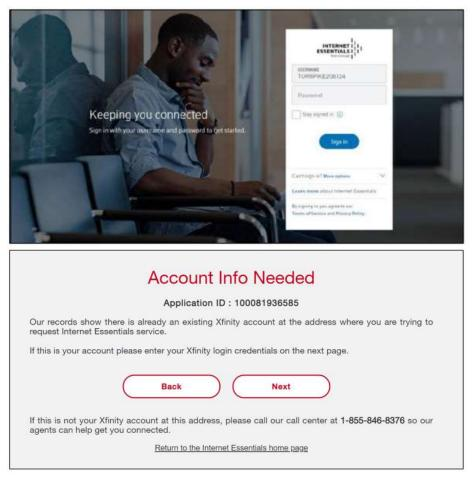




# FAQs

# **Existing Video or Voice Customers**

- For applicants who already have existing Comcast service (Xfinity Video, Voice, Home, Mobile), you will be prompted to sign into your existing account:
  - After clicking "Next" you will see the page below (Customer Identity Management Page) to continue your application.
- Note: This page will be shown only you are creating an application. If you are not authenticated due to invalid credentials, then you will be taken to a hard stop page, which tells you to call the call center for support.



# **Internet Essentials Online Application Errors**

If you experience any problems with the online application, you can call 1-855-8-INTERNET (1-855-846-8376) and be connected with a call center agent.

Thank you

